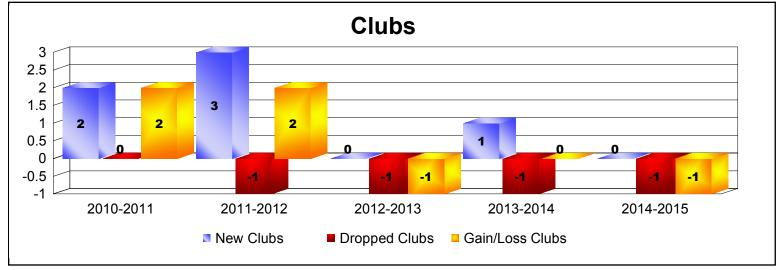
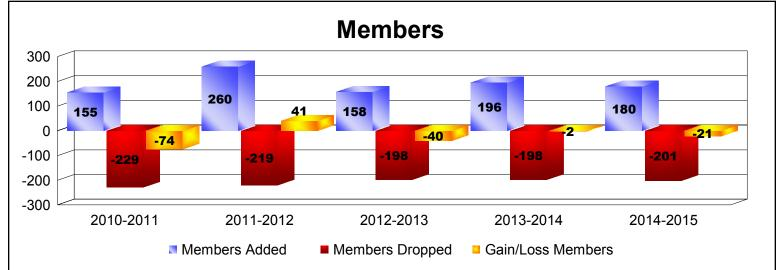
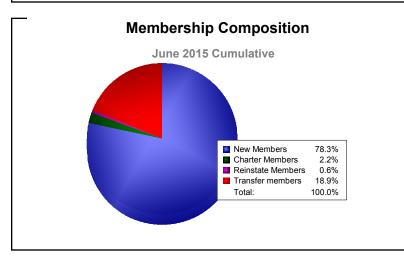
District 201V5

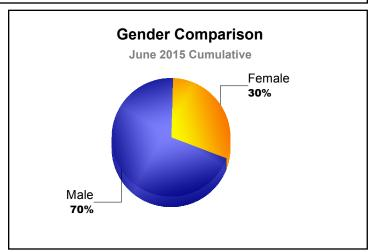
As of June 2015 Cumulative

Year	New Clubs	Dropped Clubs	Gain/ Loss Clubs	New Members	Charter Members	Reinstate Members	Transfer Members	Total Member Added	Total Members Dropped	Gain/ Loss Members
2010-2011	2	0	2	104	40	2	9	155	-229	-74
2011-2012	3	-1	2	141	100	5	14	260	-219	41
2012-2013	0	-1	-1	140	2	4	12	158	-198	-40
2013-2014	1	-1	0	125	40	10	21	196	-198	-2
2014-2015	0	-1	-1	141	4	1	34	180	-201	-21
Average	1	-1	0	130	37	4	18	190	-209	-19









MBR0065 Page 1 of 1 7/23/2015 9:09:19AM